

Directions:

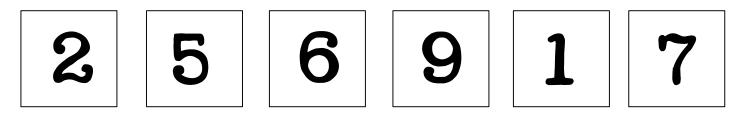
Option I

- Laminate the first 2 counting pages. Place hard Velcro in each empty square. For a total of 12 empty boxes on each page.
- · Laminate all the numbers.
- Put soft Velcro on the back of each number piece and cut them out.
- Store the numbers on the bottom of each counting page.

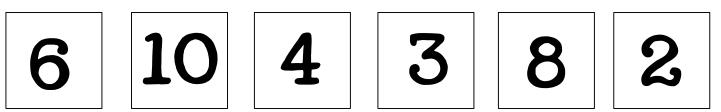
Option 2


- Create a File Folder activity. Place one sheet on each side of the file folder.
- Laminate the file folder and place hard Velcro on all the empty squares on both pages
- Put soft Velcro on the back of each laminated number piece and cut them out.
- Store the numbers on the bottom of each counting page.

Page | Numbers




Page 2 Numbers





theautismhelper.com







for more tips, resources, and materials to help you help children with autism please visit theautismhelper.com

resources, tips and materials to help you help children with autism.